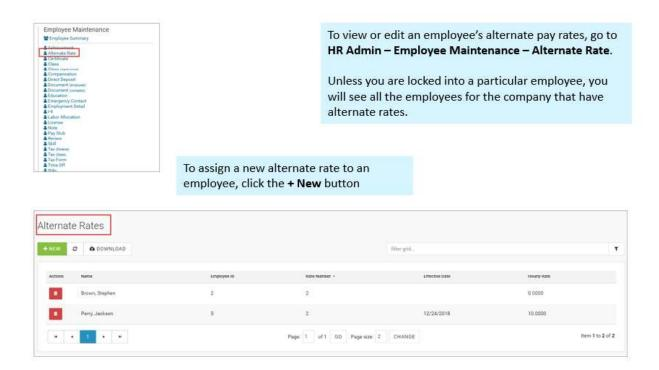


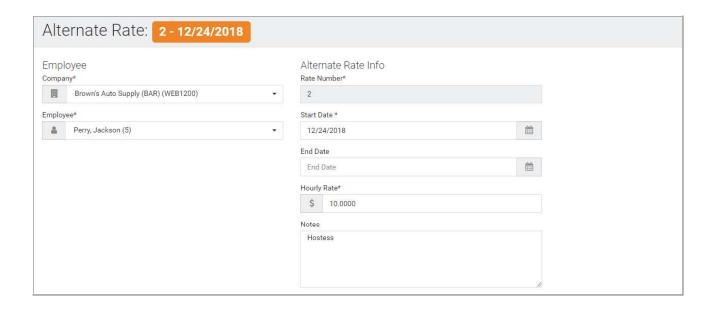
## Alternate Rate Screen in Advanced HR 2.0

The **Alternate Rate** screen provides details on any alternate rates assigned for specific jobs, shifts, etc., *other than the Primary Rate* – see the "Compensation Screen" section. Go to **HR Admin - Employee Maintenance - Alternate Rate**.

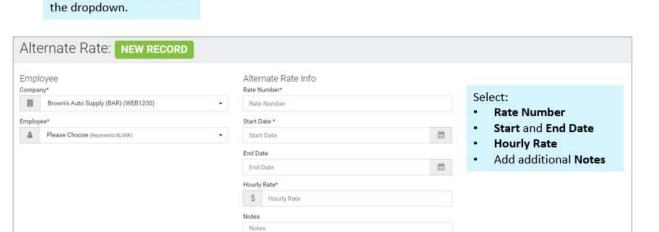


The **Alternate Rates** dashboard displays any additional rates of pay the employees are receiving. This information flows over from Evolution Classic as part of the Payroll Data Cutover. You can also add other pay rates here and it will flow back into payroll and Evolution Classic. Click on an employee row to get their alternate rate detail information.

1



To enter a new alternate rate record, click on the **+ New** button. Remember, any required fields display with a red asterisk, such as the **Employee** field in the screenshot below. When the green **New** button is clicked, a new record screen will display.



Any alternate rates you enter on this screen will by default not be set as the Primary Rate. The Rate Amount is 0.00 if nothing is entered.

The DBDT is the organization structure associated with pay rates.

For More Information:

Select the Employee from